



# **Automotive Axles Limited**

22<sup>nd</sup> November, 2019



# **Snapshot FY19**



FY19: REVENUE - ₹1,942 Cr; EBIDTA - ₹228 Cr (11.7%); PBT - ₹181 Cr (9.3%)



MANUFACTURING LOCATIONS - 4 Manufacturing locations: Mysore, Jamshedpur, Pantnagar, Hosur



EQUITY SHARE: Meritor Inc, USA – 35.5%, Kalyani Group – 35.5%, Public – 29%



WORKFORCE - 2,000+ employees



CUSTOMERS – All major CV, specialty and defense OEMs



PRODUCTS – Axles, brakes and suspension systems



MARKET POSITION - #1 in Axles (independent) & #2 in Brakes





# **Diverse End Markets and Major Customers**

## **Diverse End Markets**













## **Major Customers**











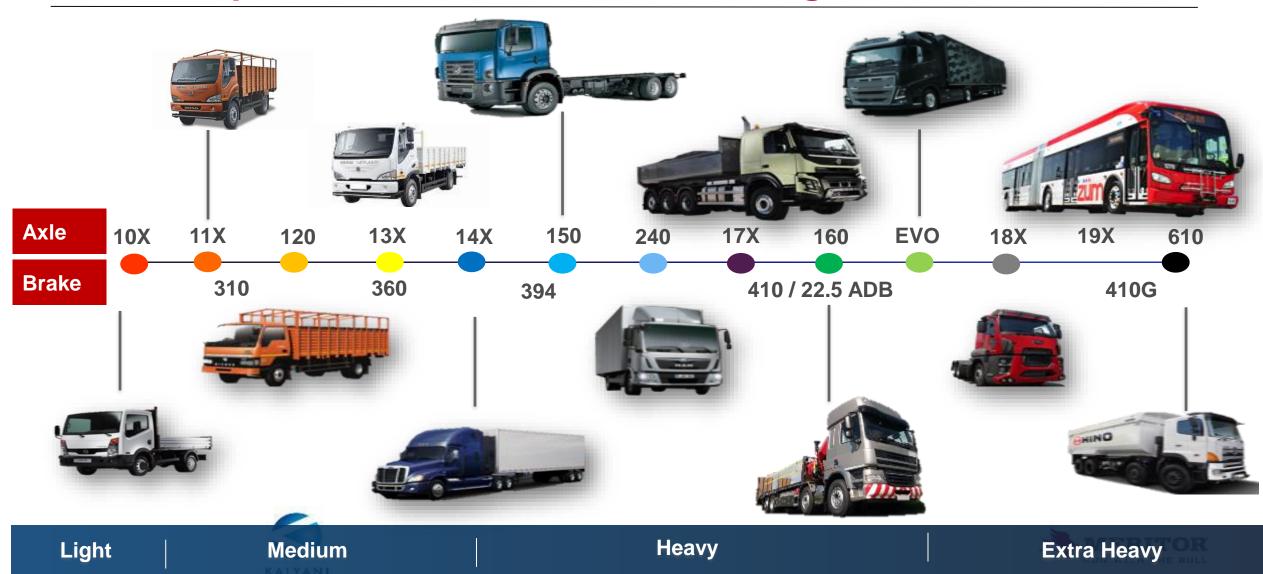




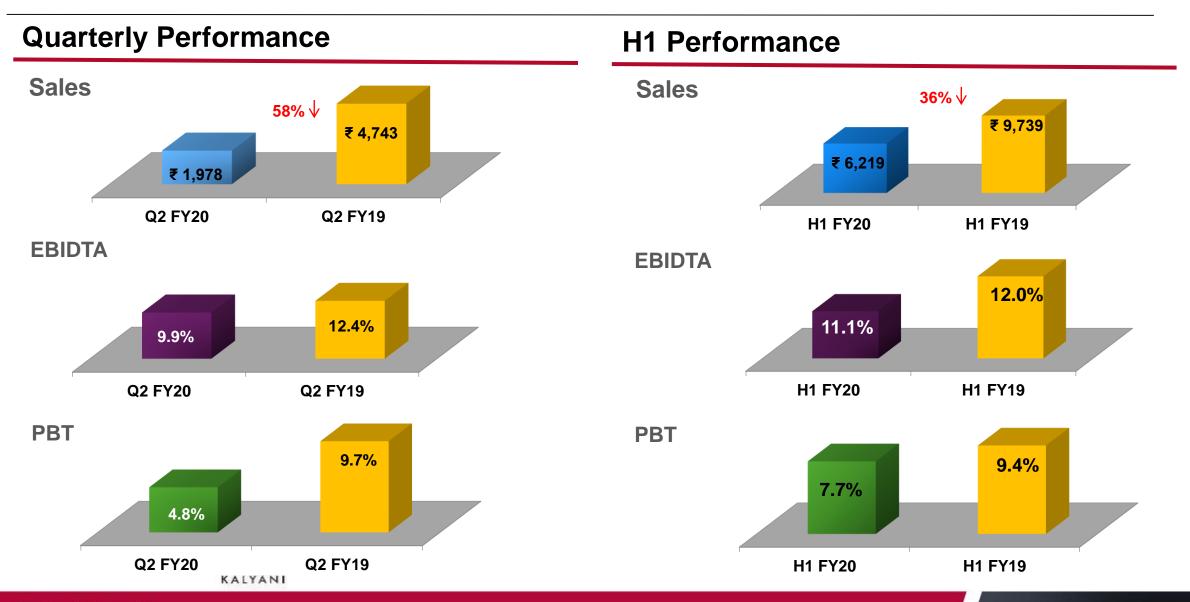




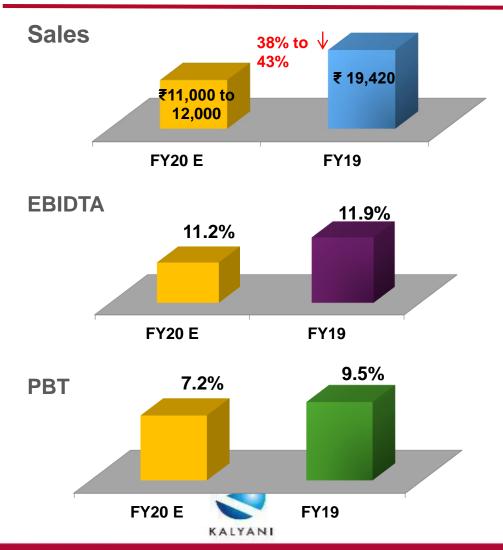
# **Most Comprehensive Axle & Brake Offerings**



## **Financials**



## **Full Year Outlook**



## **Key Highlights**

#### Revenue:

- Market degrowth of 57% YOY Q2 FY19 Vs Q2 FY20
- Revenue 58% degrowth YOY Q2 FY19 Vs Q2 FY20
- Revenue FY20 estimated to degrow by 38% to 43% approximately compared to market degrowth of ~49%

#### EBITDA:

- Operating margin improved compared to YOY & QOQ
- Mission 22 Strategic plans on Growth, New product Development, Material performance and cost control to improve EBITDA margin
- Continuous focus on cost control and productivity improvement
- EBITDA estimated to be 11~11.2% for FY20 compared to 11.9% in FY19

#### PBT:

- No working capital borrowing in FY19
- PBT might get impacted due to higher depreciation and interest cost in FY20
- Continuous focus on cost reduction initiatives

# **Top Priority Actions for FY20**

- Cost reduction
- Share Of Business improvement
- Product Development
- Process Optimization





# **Awards & Recognition**

#### Awarded Best Product Development Performance By Mahindra



### **Recognized for Best VOR Support By Tata Motors**











